

# **SELMA CITY**

SCHOOL SYSTEM SNAPSHOT: 2020 EDITION\* P.O. Box 350 | Selma, AL 36702 | (334) 874-1600

Superintendent Board Members Dr. Avis Williams Johnny Moss. III. Bre

Johnny Moss, III, Brenda Obomanu, Phyllis Houser, Dr. Tanya S. Miles, Danielle Wooten

### By the Numbers

B

	Schools <sup>1</sup>	12
	Students/ADM <sup>2</sup>	3,142
X	Free & Reduced Lunch	<b>76</b> %
	Community Eligibility Program	<b>78</b> %
	Number of Route Buses <sup>3</sup>	5
	State-Funded Buses <sup>4</sup>	100%
	Students Bused	109
Å	Full-Time Employees	429
	Teachers	209
	Principals/ Assistant Principals	15
	Counselors	11
	Librarians	9
	Other Certified Employees	15
	Support Personnel	170
Schools	with enrollment, including Alternative and Career Technical Ec	lucation

 $^1$  Schools with enrollment, including Alternative and Career Technical Education  $^2$  Average Daily Membership

- <sup>3</sup> Data collected in FY16 and used for FY18 funding
- <sup>4</sup> Percent of school system bus fleet renewal eligible for state funding
- <sup>5</sup> Calculation excludes Transportation Fleet Renewal and Public School Fund Capital Outlay
- <sup>6</sup> 2017-2018 NEA Rankings of the States

\$2,220,40 Cost of One Mon Operation 5		<b>1.34</b> Number of Months Reserve Balance		
Compare Your School System Total Per-Pupil Expenditures (PPE)				
SELMA CITY		\$10,139		
ALABAMA AVERAGE		\$9,901		
ALABAMA LOWEST SYSTEM	\$5,9	13		
ALABAMA HIGHEST SYSTEM		\$13,445		
UNITED STATES AVERAGE <sup>6</sup>		\$12,602		
	I			
Selma City Per Pupil Expenditures				
Federal PPE Rank	15			
State PPE Rank		S		
Local PPE Rank				

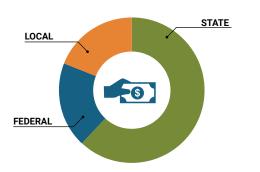
Per Pupil Expenditures among 137 systems

OVERALL SYSTEM RANK 46

\* THIS REPORT INCLUDES FISCAL YEAR 2018 DATA

## School System Revenue

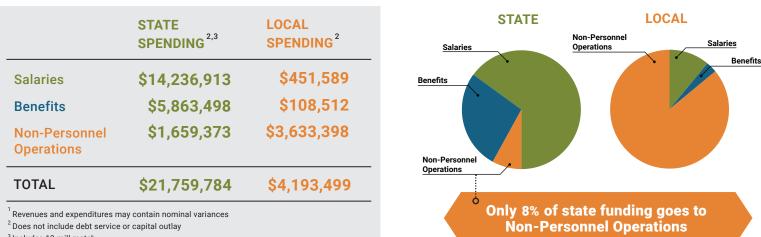
#### How was your school system funded?<sup>1</sup>





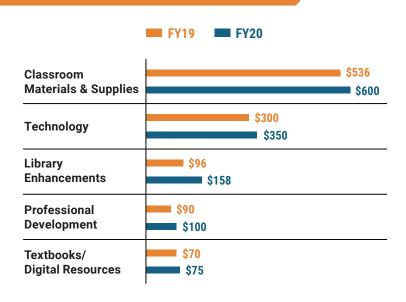
### School System Spending

#### How did your school system spend state & local dollars?



<sup>3</sup> Includes 10-mill match





#### **Educational Advancement** & Technology Fund<sup>4</sup>



<sup>4</sup>These one-time supplemental funds may be used for repairs and deferred maintenance, classroom instructional supplies, insurance for facilities, transportation, technology and school safety measures.

### System Debt

#### **TOTAL DEBT**<sup>5</sup> \$29,692,133

DEBT PER STUDENT \$9,450

<sup>5</sup> The debt totals in system audit reports may differ due to audit adjustments

43 South Jackson Street Montgomery, Alabama 36104

1-800-562-0601 | AlabamaSchoolBoards.org

У @AlaSchoolBoards 🛛 f Facebook.com/AlabamaSchoolBoards



Sally Smith, J.D. **Executive Director** 

Lissa Tucker, J.D. Director of Government Relations